

Databases & Streaming Media Services

How to discover and access additional resources across the web through Libby

What are Databases & Streaming Media services?

Entertain. Educate. Experience.





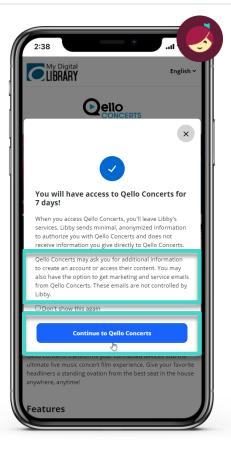


How can you access this content?





How is this content different than other digital titles?



- Get unlimited access for a period of time (e.g., 7 days)
- Directed to provider's service to browse and enjoy content
- Providers may offer their own apps, and may require additional information or account setup
- Does not count against checkout limit

In this video, we'll show you how to:

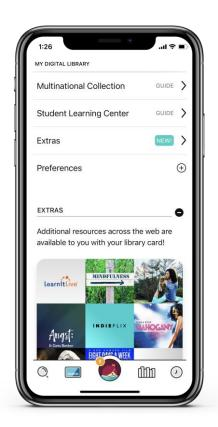
- Discover
- 2. Get Access
- 3. Manage



Discover

Where to find it?

- Open Libby
- 2. Visit **Library** page
- Tap Extras or scroll to view the "Extras" graphic







Get Access

How to access it?

- Select content provider
- Tap Open! or Add a card to verify
- 3. Tap to **Get a 7-Day Pass** or **Get Access**



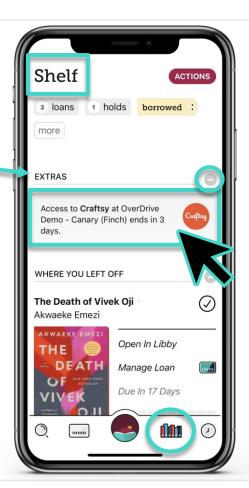




Manage

Where to manage it?

- Visit Shelf
- 2. Look for **EXTRAS**
 - a. View active passes
 - b. See time remaining
 - c. Go to website
 - d. Dismiss





Libby Help Q Search Welcome! Help categories <u>Troubleshooting</u> > Getting started > Devices, compatibility, and syncing > Libraries, cards, and PINs > Searching > • Borrowing, renewing, and returning > Downloading > Kindle Books (U.S. only) Holds > • Notifications > • Reading ebooks and magazines > • Listening to audiobooks > Reading history > <u>Tags</u> > • Frequently asked questions >

Resources

Answer frequently asked questions and get support.

Libby Help













ebooks | audiobooks | video | magazines